PASSIVE LONG-TERM GROWTH POOL

Foundation For The Carolinas offers diverse investment options to grow assets for maximum philanthropic impact



- ▶ Offers broad domestic, international and emerging market exposure via large cap and small cap securities combined with a modest allocations to global fixed income and real assets
- ▶ This passive portfolio is built using low-cost funds

30%

25%

20%

15%

10%

5%

0%

-5% **2009**

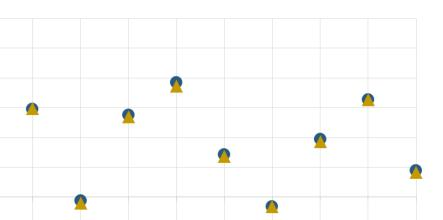
2010

2011

Target Allocations Emerging Markets, 8% Liquid Real Assets, 10% U.S. Equity, 32% U.S. Fixed Income 25%

International Equity, 25%

Annual Performance vs. Benchmark*

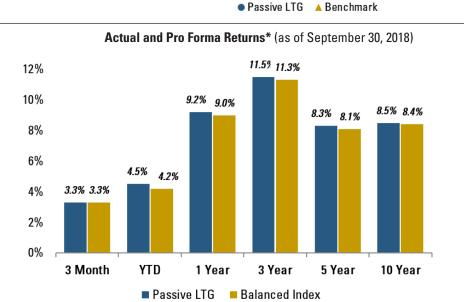


2014

2015

2016

2017



2012

2013

Contact us today for more information:

Greg Beuris Vice President & Director, Investment Reporting

Call

2018

704.973.4522 800.973.7244

Email

gbeuris@fftc.org

Learn more

www.fftc.org

^{*} $Actual\ returns\ net\ of\ fees\ for\ 3\ month,\ and\ 1\ year\ periods.$ Proforma\ returns\ for\ remaining\ periods. Benchmarks\ available\ upon\ request.

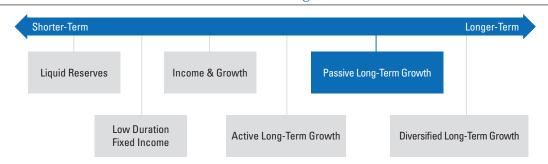
PASSIVE LONG-TERM GROWTH POOL

Asset Allocation, Managers and Expenses



US Equity	32%	International Equity	25%
- SSgA S&P 500		- SSgA MSCI EAFE	
- SSgA Russell 2000			
Emerging Markets Equity	8%	Liquid Real Assets	10%
- SSgA Emerging Markets		- S&P Global Large/Mid Natural Resources	
		- S&P Global Infrastructure	
		- S&P Global Real Estate	
	Risk Reducti	on Assets	
Fixed Income	25%		

Asset Strategies



 $Individual\ fund\ earnings\ may\ not\ reconcile\ to\ Foundation\ For\ The\ Carolinas'\ reported\ performance\ as\ a\ result\ of\ contributions,\ distributions\ and\ rebalancing\ in\ the\ fund.\ A\ successful\ investment\ program\ includes\ consideration\ of\ your\ grantmaking\ intentions\ and\ time frame\ for\ investments.\ Past\ performance\ is\ not\ indicative\ of\ future\ results.$

Expense Ratio* 0.21%

- SSgA U.S. Aggregate Bond

^{*}Includes weighted Investment Manager and other investment-related expenses.